PINNACLE





IN CONTROL

The Pinnacle totals 190,000 sq ft and comprises two adjoining "L" shape buildings (Building A and Building B) each providing two wings of accommodation arranged around a central courtyard. The property is arranged over basement, lower ground, ground and seven upper floors.

The property benefits from the following specification:



4-PIPE FAN
COIL AIR
CONDITIONING



FULLY
ACCESSIBLE
RAISED FLOORS



LED ENERGY EFFICIENT LIGHTING



PROPOSED CAFE



CENTRAL BUSINESS
LOUNGE AND BREAK
OUT FACILITY



BICYCLE STORAGE



MALE, FEMALE AND DISABLED WC'S



3 X 13 PERSON PASSENGER LIFTS



SHOWER FACILITIES



24/7 SECURITY AND ACCESS



EPC RATING B47



14 ON SITE CAR SPACES





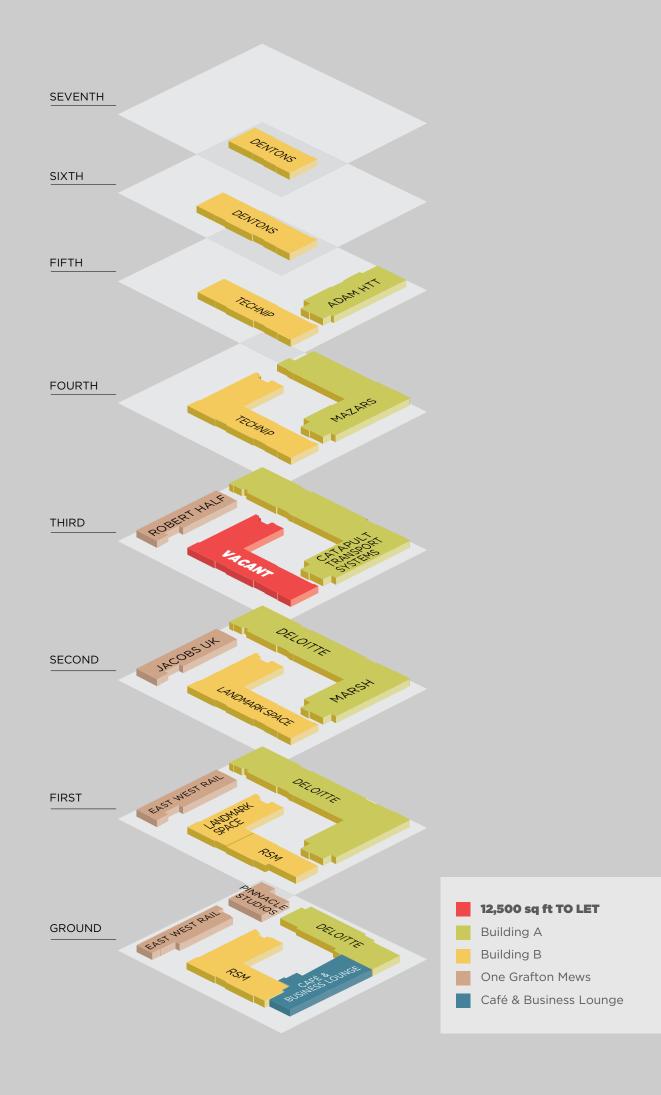




INSIDE STORY

















BUSINESS LOUNGE & CAFE

BRINGING THE COFFEE CULTURE TO THE WORKPLACE

A NEW CAFE WITH A HIGH QUALITY FOOD OFFERING
TO SUPPORT THE TENANTS AND THEIR STAFF.

LOCATED ALONGSIDE THE BUSINESS LOUNGE
(TENANT ONLY BREAKOUT SPACE) IT PROVIDES A
CONTEMPORARY, VIBRANT FOCAL POINT FOR THE
OCCUPIERS OF THE BUILDING.



IN THE PERFECT LOCATION

Milton Keynes is at the centre of the 'UK Growth Corridor' and is well-placed to benefit from resulting future business growth with its continued success being declared a 'national priority' by the National Infrastructure Commission.

As the centre point between London, Birmingham, Oxford and Cambridge, this extraordinary connectivity affords direct access to a population of 18 million within a 1 hour drive time.

The town benefits from excellent road connections being adjacent to the M1 (Junction 14) which links to the M25 (Junction 21/21A) to the south and in turn the national motorway network. The A5 dual carriageway runs north-west to south-east through Milton Keynes enabling direct access to key towns in the surrounding area.















IN NO TIME AT ALL

Milton Keynes Central railway station serves as a central hub for a number of routes with regular services to London Euston, Birmingham New Street and Manchester Piccadilly. On an average weekday there are 216 trains travelling to London Euston through Milton Keynes Central with a fastest journey time of 34 minutes.

Milton Keynes is within easy reach of the UK's international airports and is in close proximity to Heathrow, Luton, Stansted and Birmingham.



RAIL

London Euston	34 mins
Birmingham New Street	53 mins
Manchester Piccadilly	98 mins

Source: National Rail Enquiries



ROAD

M1 Junction 14	5 mins
M25 Junction 21	35 mins
Central London	50 mins
Central Birmingham	70 mins
Oxford	60 mins
Cambridge	65 mins

Source: The AA



AIRPORTS

London Luton	35 mins
Birmingham International	65 mins
London Heathrow Airport	60 mins
East Midlands	65 mins
London Stansted	70 mins

Source: The AA



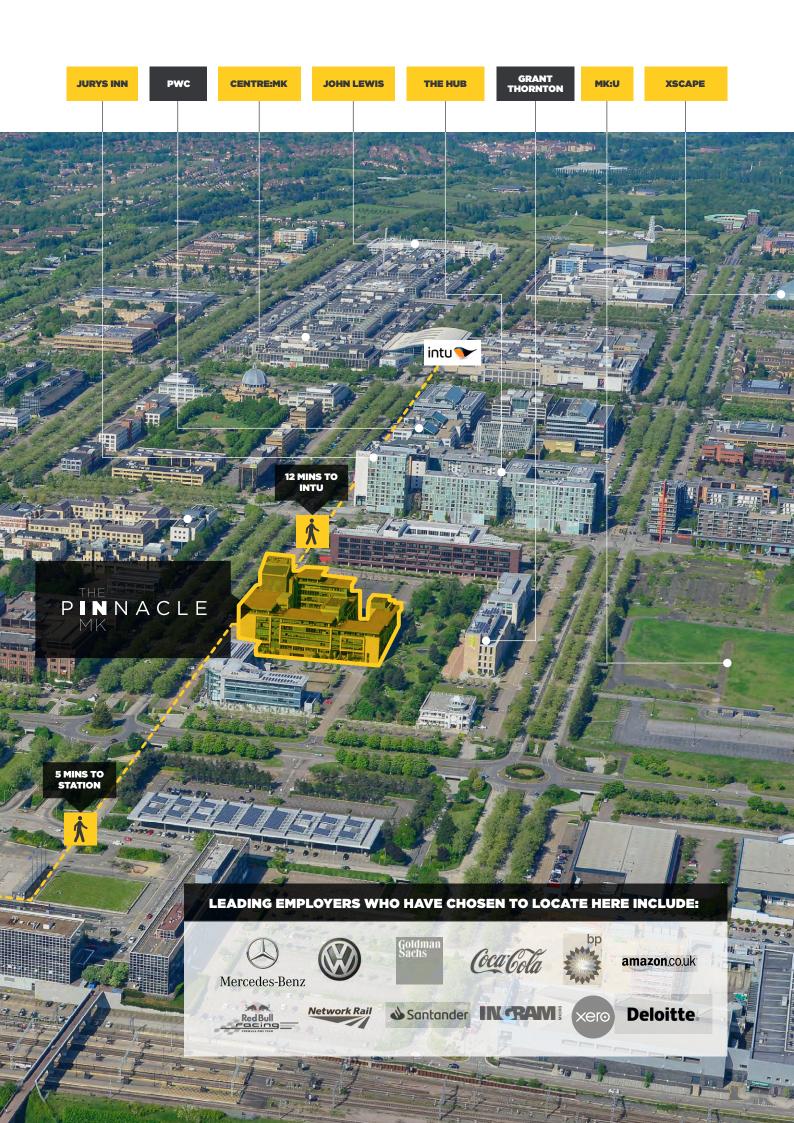












IN THE ZONE

SHOPPING

Thecentre:MK and Midsummer Place create one of the largest shopping centres in Europe with top department stores and high street favourites as well as independent shops.

RESTAURANTS/CAFÉS

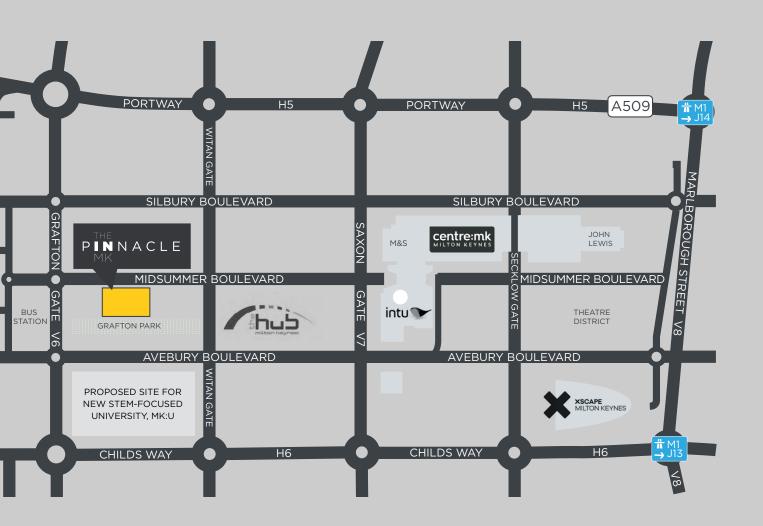
MK is a gastronomic dining experience with 350 restaurants and Campbell Park offers a green oasis within the city centre for those preferring a picnic in their lunch hour.

SPORTS & LEISURE

The Xscape complex is a short walk away. An extensive leisure facility comprising Snozone a 170m indoor real-snow ski slope, a 16-screen cinema, an indoor sky-diving experience 'iFly' as well as a number of shops and restaurants.

















For viewing and further information, please contact the agents:

Matt Willcock / Jessica Bodie



matt.willcock@cbre.com jessica.bodie@cbre.com lan Leather / Joss Burrows



ianleather@brayfoxsmith.com jossburrows@brayfoxsmith.com

THE-PINNACLE.CO.UK