
**|** + Reading

#### **Contents**

#### Overview


### Hello again.

r+ has changed, we think you'll like what we've done.





#### **Overview Reception CGI**



r+ Reading


Come

#### Overview

### More than you imagined.

Recently acquired by Oval and being fully repositioned through a contemporary refurbishment, r+ now offers 9,350–21,917 sq ft of 'Best in Class' aspirational workspace in the heart of Reading town centre.





### Always number one.



Opposite Reading's Crossrail Station



Redesigned double height reception and onsite concierge



Ground floor business lounge



Communal coffee facilities



Newly refurbished end of journey facilities



68 secure bike spaces



1st and 5th floor terraces

#### **Wellbeing Business Lounge CGI**



Our new lounge is the perfect space to collect your thoughts or welcome clients.



#### **Ground Floor – Coworking**

## Reach out.

Spread across 16,071 sq ft on the ground floor, Impact Working provide a dedicated space available to occupiers. It features a mix of private office suites, dedicated desks and on-demand coworking, with meeting rooms for hire, private telephone booths and a wellness studio (with free classes) onsite.



- 1 Breakout
- 2 Open plan workspace
- 3 Meeting room
- 4 Kitchenette / breakout







Wellness studio with free yoga and HiiT classes






#### **Wellbeing Terrace CGI**



#### **Wellbeing End of Jouney Facilities CGI**





#### **Environmental, Social & Governance**

### Consciously aware.

We know ESG credentials and sustainability is at the forefront of businesses minds. We've got it covered.



BREEAM 'Excellent' Rating



EPC A 'A20' Rating



Real Living Wage employer



Tenant digital portal and app



Roof mounted solar panels



R+ Charitable Community
- 2022 charity is Trees
for Reading



All electricity from 100% renewable source



Discounts, free membership and preferential rates at The Corn Stores (see Pg 21)



Electric car charging points



Energy efficient LED lighting




Multi-model, sustainable location, directly opposite Reading Crossrail Station

#### The Space

# Step forward.

r+ gives you a workspace to keep you ahead of your competition. The high specification at r+ means you can keep things running smoothly 24/7.



#### The Space

#### **Summary Specification**



Barrier controlled access in reception



4 x 13 person passenger lifts



Goods lift between lower ground and ground floor



VRF air conditioning



1:10 sq m occupational density with 1.5m planning grid



Raised access floor 125mm




2.7m floor to ceiling height



1st and 5th floor terraces

#### Accommodation

#### **Stacking Plan**



15

<sup>\*</sup>All measurements are IPMS3.

#### The Space Fifth Floor Fitted CGI



#### **Floor Plans**

#### First Floor Split

**Unit A** 

Let

**Unit B** 

9,350 sq ft / 869 sq m

**Terrace** 

558 sq ft / 52 sq m





For indicative purposes only.

Not to scale.

#### **Floor Plans**

#### Fifth Floor

#### Office

12,567 sq ft / 1,168 sq m

#### **Terraces**

3,178 sq ft / 295 sq m





For indicative purposes only.

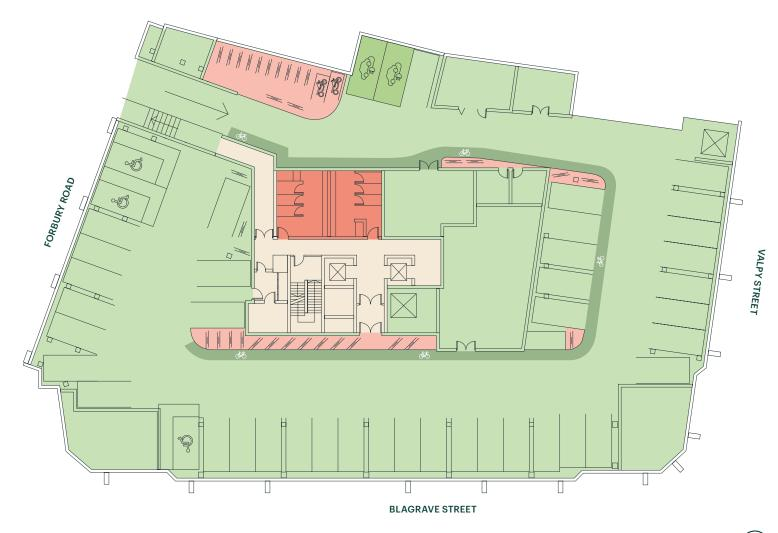
Not to scale.



Terraces

#### **Floor Plans**

#### **Lower Ground Floor**



Bike storage
Showers
Core
Parking

For indicative purposes only.


Not to scale.

#### Location

# Join in.

With a burgeoning social and retail scene, a revered university and one of the best places to live and work in the UK\* – Reading continues to attract and retain the very best people from around the country and beyond.

\*PWC Good Growth Cities Index 2017



#### Location


**Amenities** 

## Ahop, skip and jump.

Reading town centre is highly accessible on foot, with the majority of town amenities within a 5 minute walk of r+.

Recent openings of The Corn Stores and The Roseate hotel add to what was already a vibrant and thriving town centre. A perfect mix of independent retailers, bars and restaurants, alongside high street brands and an unrivalled leisure offering including the Thames Lido a short walk away.







#### **The Corn Stores**

We have negotiated preferential rates for occupiers including:

- 15% lunch menu discount (10% off at sister site on Mondays)
- Free membership (up to 8 executives per business)
- Preferential private hire rates.

- 1 Rowing on the Thames
- 2 Thames Lido
- 3 The Botanist
- 4 The Corn Stores
- 5 The Roseate





#### Location

#### **Local Area Map**

#### **Bars/Restaurants/Leisure**

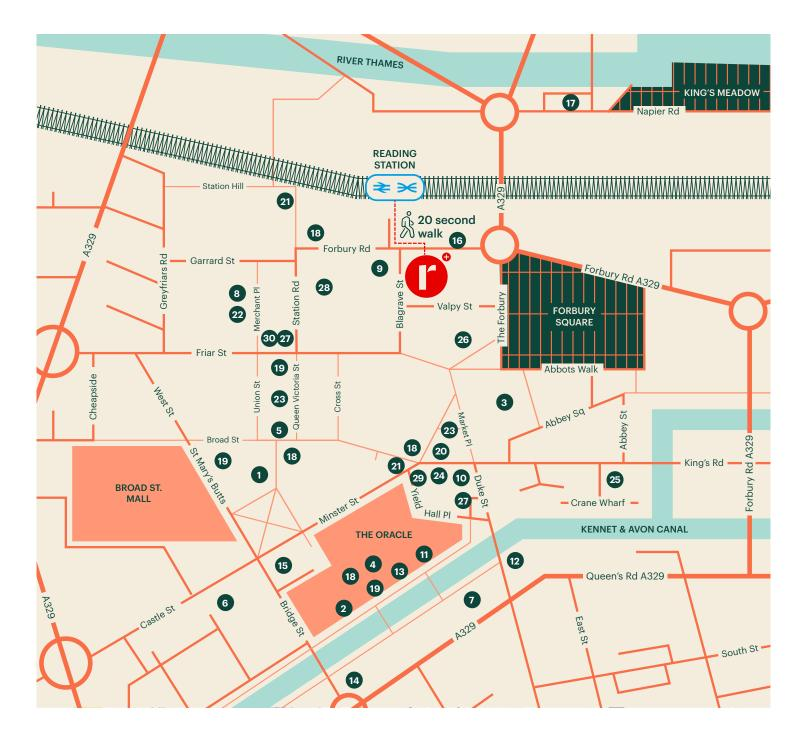
01	Bill's
02	Osaka
03	Carluccio's
04	Côte Brasserie
05	Itsu
06	BrewDog
07	Miller & Carter
80	Milk
09	The Oakford Social
10	Pho
11	Pizza Express
12	London Street Brasserie
13	Slug & Lettuce
14	Wagamama
15	Zero Degrees
16	The Corn Stores
17	Thames Lido

#### Cafés

18	Costa
19	Caffè Nero
20	Picnic
21	Pret A Manger
22	Shed
23	Starbucks
24	Workhouse Coffee
25	Lincoln Coffee House

#### **Hotels**

26	The Roseate	
27	Ibis	_
28	Malmaison	
29	Mercure George	
30	Novotel	_





### **Location** Reading

## Leader of the pack.

Reading continues to attract big name business with over 40% of the world's best brands calling Reading home.

It consistently appears at the top of the list for one of the best places to live and work in the UK. It has a population of 322,000 with an average age of 33 – as well as house prices 25% lower than Maidenhead. That combined with Reading's excellent transport connectivity, proximity to London, access to green spaces and a diverse amenity offering – makes the town an attractive proposition for occupiers seeking to employ a Hub and Spoke model.



Key facts



UK's No.1 tech cluster\* 2nd

highest performing centre\*\* 2nd

most friendly City in Europe\*\*\*

1%

Reading University in the top 1% in the World 20%

of Graduates go on to live and work in Reading 13

of the world's top 30 brands are here

\*livingreading.co.uk. \*\*PwC Good Growth of Cities Index 2021. \*\*\*FDI Awards.

Local occupiers include















**Deloitte.** 









#### Connectivity

## Stay connected.

Reading is at the heart of an excellent transport hub, providing excellent road, rail, airport and bus services. r+ sits just a few metres from Reading station – the second busiest interchange outside of London with routes reaching out across the UK.

Elizabeth Line trains start at Reading, operating through Central London. Operating a high frequency timetable, Reading will become part of the London transport network for the first time. For those currently wanting to get to Heathrow, the dedicated RailAir link departs every 20 mins from Reading Station.

Connections and access to the M4 at three junctions provides wider connection to the national motorway network and the M25.

#### By road

M4 (J11)	3.5 miles
M4 (J12)	5 miles
M4 (J10)	5.5 miles
Bracknell	12 miles
M3 (J3)	16 miles
Basingstoke	17 miles
Maidenhead	19 miles
Slough	23 miles

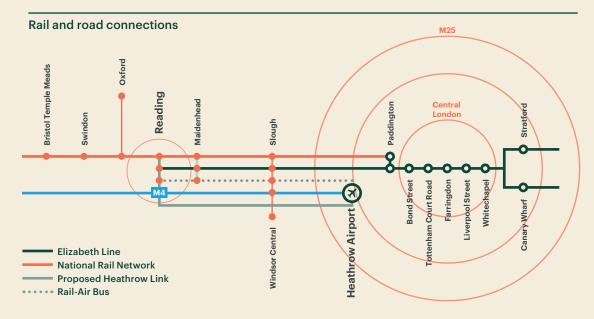
M25 (J15)	24 miles
Oxford	26 miles
Heathrow	27 miles
Central London	44 miles
Southampton	47 miles
Gatwick	56 miles
Birmingham	103 miles

The proposed
Western Rail Link
to Heathrow scheme
will halve the travel time
to Heathrow airport
to just 28 minutes.



#### Elizabeth line travel times from Reading station





#### Team

Oval.

Oval invests in buildings and neighbourhoods throughout England, Wales and Scotland with teams and offices in London, Birmingham and Manchester.

We specialise in the regeneration of underestimated places and spaces to deliver outstanding working communities and buildings. We partner with investors, landlords and the public sector.

The team at Oval is driven by creating workspaces that bring out the best in our tenants and their employees. We look to the grain of a building and place to create bold workspace for ambitious occupiers of all types. This requires a careful balance that respects the places we work, brings change that serves all and partners with the best people available. We work on the basis that thoughtful change lasts longer.

We enjoy working with councils, local government, civic bodies, influencers, cultural organisations, designers, artists, architects and exceptional creative talent. We have worked with docks, car parks, mills, factories, wharfs, bunkers, yards, viaducts, stations, tunnels, churches, airfields and simple office buildings. We are agnostic on the starting point but we are clear on the delivery of future proof spaces as our end game.









### Further information.

To find out more and arrange a viewing, please contact the joint sole letting agents below.

Viewings are strictly by appointment.

///reply.cups.fantastic



#### **James Shillabeer**

07824 663 594 jamesshillabeer@brayfoxsmith.com

#### **Toby Lumsden**

07796 444 379 tobylumsden@brayfoxsmith.com



#### **Tom Fletcher**

07752 127 413 tom@hatch-re.com

#### **Charlie Benn**

07563 383 443 charlie@hatch-re.com



Misrepresentations Act 1967 – Whist all the information in this brochure is believed to be correct, neither the agent nor the client guarantee its accuracy nor is it intended to form any part of any contract. All areas quoted are approximate. December 2022. All building images are computer generated.

Designed & Produced by Cre8te - 020 3468 5760 - cre8te.london

