

#### Introduction

Welcome to Reading

Campus Life

Campus Work

ESG at Campus

Contact

# CAMPUS IS A 375,000 SQ FT NEXT GENERATION WORKPLACE. AN AMENITY RICH COMMUNITY FOR EVERY TYPE OF BUSINESS.

WELCOME TO THE FUTURE OF WORKING.



#### Introduction

Welcome to Reading

Campus Life

Campus Work

ESG at Campus



#### Introduction

Welcome to Reading

Campus Life

Campus Work

ESG at Campus

Contact

REVITALISED AND REPOSITIONED, CAMPUS SA BEST IN CLASS OFFICE SCHEME DELIVERING **EXCEPTIONAL ON SITE AMENITIES** AS WELL AS MARKET LEADING WELLNESS ARD SUSTAINABILITY CREDENTIALS.



#### Introduction

Welcome to Reading

Campus Life

Campus Work

ESG at Campus



#### Introduction

Welcome to Reading

Campus Life

Site Map
Food and Drink
Gym and Fitness Facility
Yoga/Event Studio
Events
The Campus App
The Campus Offer

Campus Work

ESG at Campus



#### Introduction

Welcome to Reading

Campus Life

Site Map
Food and Drink
Gym and Fitness Facility
Yoga/Event Studio
Events
The Campus App
The Campus Offer

Campus Work

ESG at Campus



#### Introduction

Welcome to Reading

Campus Life

Campus Work

ESG at Campus

Contact

# WITH A PROMINENT POSITION OVERLOOKING JUNCTION 11 OF THE M4, CAMPUS BOASTS EXCEPTIONAL CONNECTIVITY WITH A BROAD RANGE OF PRIVATE AND PUBLIC TRANSPORT OPTIONS.

GETTING TO READING, THE THAMES
VALLEY, LONDON AND BEYOND
COULDN'T BE EASIER.

Introduction

#### **Welcome to Reading**

Area Map

Connections Local Area

Campus Life

Campus Work

ESG at Campus



Introduction

#### **Welcome to Reading**

Area Map

Connections Local Area

Campus Life

Campus Work

ESG at Campus



Introduction

#### **Welcome to Reading**

Area Map

Connections

Local Area

Campus Life

Campus Work

ESG at Campus

Contact

## CONNECTIONS

#### **By Car**

All times from Campus	1 Min	16 Mins	24 Mins	26 Mins	30 Mins	31 Mins	35 Mins	50 Mins
	Junction 11	Reading	Basingstoke	Maidenhead	Newbury	Slough	Heathrow Airport	Oxford
	M4	Train Station	A33	M4	M4	M4	M4	M4 & A34

#### **By Bus** No 600

Buses run frequently throughout the day	6 Mins	17 Mins
	Mereoak Park & Ride	Reading Station
		Every 15 minutes

#### **By Train**

mes from ding Station	12 Mins	23 Mins	23 Mins	24 Mins	27 Mins	56 Mins	1h 1 Min	1h 8 Mins	1h 12 Mins	1h 28 Mins
	Maidenhead	Slough	Oxford	London Paddington	Basingstoke	Heathrow Airport	Waterloo	Bristol	Clapham Junction	Gatwick Airport

#### **Elizabeth Line**

All times from Reading Station	22 Mins	38 Mins	42 Mins	50 Mins	54 Mins	55 Mins	59 Mins	1h 1 Mins	1h 9 Mins
	Slough	Heathrow	Ealing Broadway	London Paddington	Bond Street	Tottenham Court Road	Farringdon	Liverpool Street	Canary Wharf

Introduction

Welcome to Reading

Area Map
Connections
Local Area

Campus Life

Campus Work

ESG at Campus

Contact

#### Reading Festival



## PERFECTLY POSITIONED

Reading Town Centre









Reading Station

Shinfield Studios



Introduction

Welcome to Reading

Area Map
Connections
Local Area

Campus Life

Campus Work


ESG at Campus

Contact

## WHY READING?



of millennials would consider **relocating to Reading** for work.



The 2nd best place to live and work in the Good Growth for Cities 2020.



Reading has 8 times the UK average concentration of tech businesses.

## 3 YEARS

For the 3rd year running, Reading is the highest performing city in terms of growth.



The fastest growing economy in the Thames Valley over the last 20+ years

## £33.3K

Reading is the 6th most productive (GVA) city in the UK, with an average productivity per person of £83,301.



Living Reading & Reading Central and Abbey Quarter Business Improvement District 2019 - 2024.

Introduction

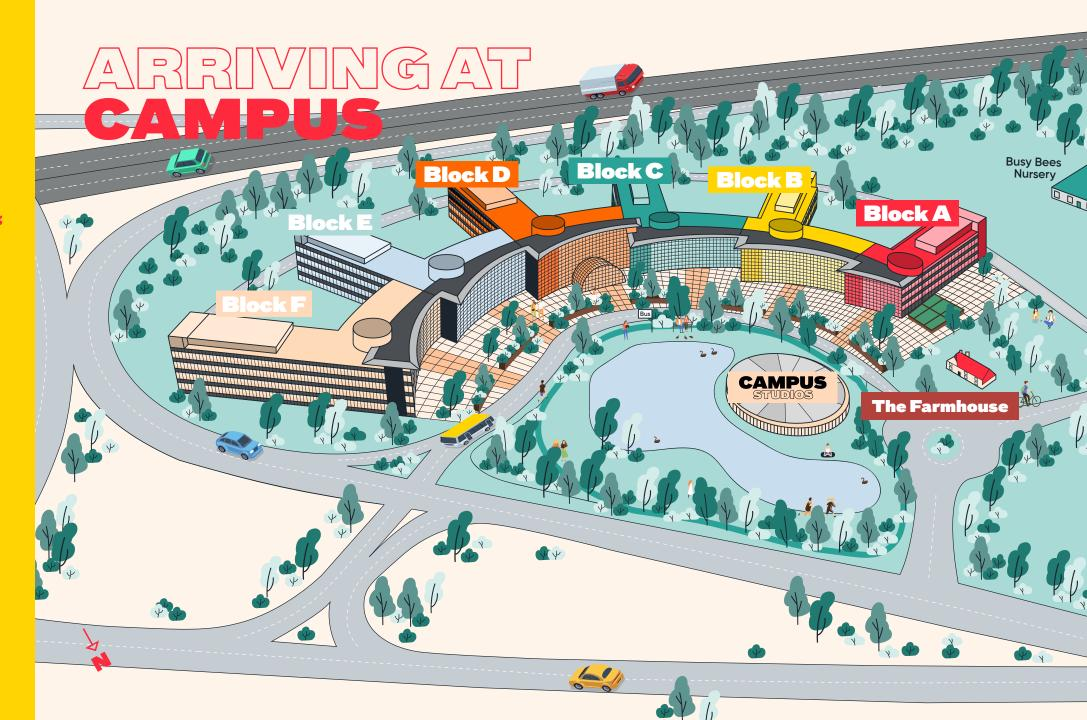
#### **Welcome to Reading**

Area Map
Connections
Local Area

Campus Life

Campus Work

ESG at Campus



Introduction

Welcome to Reading

#### Campus Life

Site Map
Food and Drink
Gym and Fitness Facility
Yoga/Event Studio
Events
The Campus App
The Campus Offer

Campus Work

ESG at Campus





Introduction

Welcome to Reading

#### **Campus Life**

Site Map
Food and Drink
Gym and Fitness Facility
Yoga/Event Studio
Events
The Campus App
The Campus Offer

Campus Work

ESG at Campus

Contact

## JOIN A DIVERSE AND ENGAGING COMMUNITY OF LIKE-MINDED, AMBITIOUS COMPANIES.

CAMPUS IS A FUTURE-PROOFED,
SUSTAINABLE OFFICE ENVIRONMENT
DESIGNED TO PROMOTE WELLBEING AND
NURTURE THE ETHOS OF COLLABORATION.



Introduction

Welcome to Reading

#### **Campus Life**

Site Map
Food and Drink
Gym and Fitness Facility
Yoga/Event Studio
Events
The Campus App
The Campus Offer

Campus Work

ESG at Campus

Contact



Campus Life







Community

Green Space





Introduction

Welcome to Reading

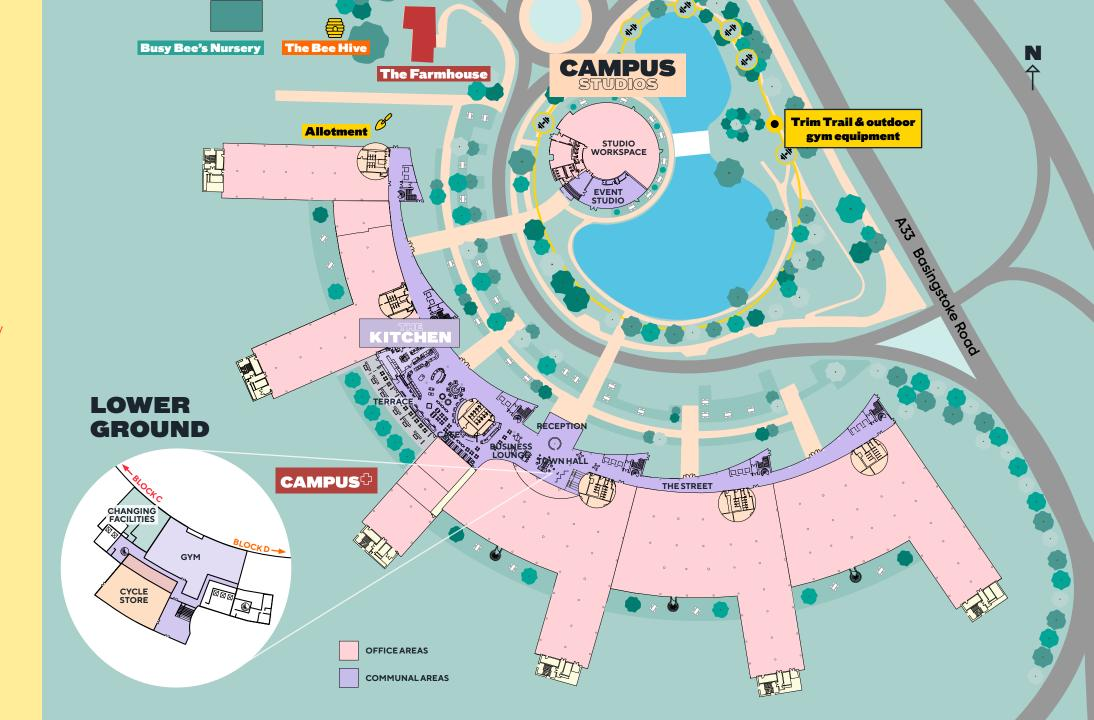
#### **Campus Life**

#### Site Map

Food and Drink
Gym and Fitness Facility
Yoga/Event Studio
Events
The Campus App
The Campus Offer

Campus Work

ESG at Campus



Introduction

Welcome to Reading

#### **Campus Life**

#### Site Map

Food and Drink Gym and Fitness Facility Yoga/Event Studio **Events** The Campus App The Campus Offer

Campus Work

ESG at Campus







Busy Bees - On site day nursery

Campus Shuttle Bus

The Farmhouse amenity space







Dedicated Trim Trail

Introduction

Welcome to Reading

#### **Campus Life**

Site Map

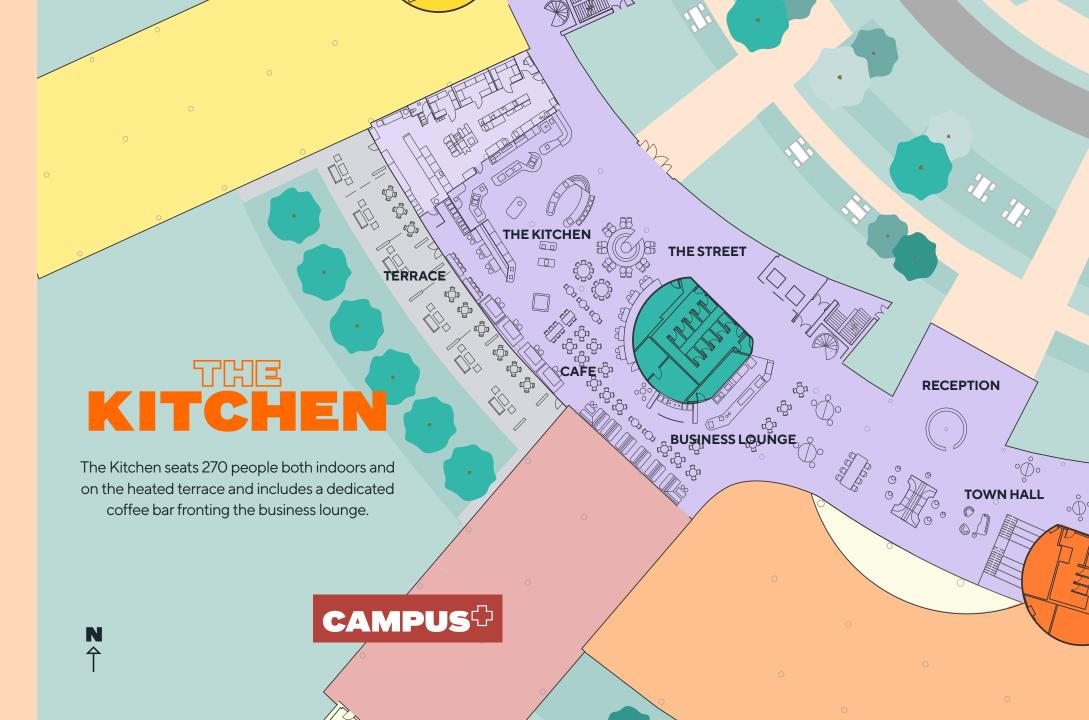
**Food and Drink** 

Gym and Fitness Facility Yoga/Event Studio Events The Campus App

The Campus Offer

Campus Work

ESG at Campus



Introduction

Welcome to Reading

#### **Campus Life**

Site Map

**Food and Drink** 

Gym and Fitness Facility Yoga/Event Studio Events The Campus App

The Campus Offer

Campus Work

ESG at Campus

Contact



A new healthy on site food and drink offer



A broad range of food options that changes daily

## KITCHEN



An open inviting space for staff and clients alike



Introduction

Welcome to Reading

#### **Campus Life**

Site Map

**Food and Drink** 

Gym and Fitness Facility Yoga/Event Studio Events The Campus App

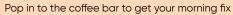
The Campus Offer

Campus Work

ESG at Campus

Contact





## OUR FOOD OFFERING

Enjoy fresh, sustainably sourced food prepared in our on site kitchens daily





Grab a quick lunch to go, or enjoy a leisurely lunch break or meeting on the terrace



Introduction

Welcome to Reading

#### **Campus Life**

Site Map
Food and Drink

Gym and Fitness Facility
Yoga/Event Studio
Events
The Campus App
The Campus Offer

Campus Work

ESG at Campus

Contact

## **CAMPUSFIT**

5,000 sq ft of market leading wellbeing, gym and fitness space, available exclusively for the use of the tenants at Campus














Introduction

Welcome to Reading

#### **Campus Life**

Site Map
Food and Drink **Gym and Fitness Facility**Yoga/Event Studio
Events
The Campus App
The Campus Offer

Campus Work

ESG at Campus



Introduction

Welcome to Reading

#### **Campus Life**

Site Map
Food and Drink
Gym and Fitness Facility
Yoga/Event Studio
Events
The Campus App

Campus Work

ESG at Campus

Contact



Campus Studios







Green space

## WELLNESS AND EVENT STUDIO

in Campus Studios, available to all occupiers.





Introduction

Welcome to Reading

#### **Campus Life**

Site Map
Food and Drink
Gym and Fitness Facility
Yoga/Event Studio
Events
The Campus App

Campus Work

The Campus Offer

ESG at Campus



Introduction

Welcome to Reading

#### **Campus Life**

Site Map
Food and Drink
Gym and Fitness Facility
Yoga/Event Studio
Events
The Campus App
The Campus Offer

Campus Work

ESG at Campus

Contact

## OUR FULL TIME LIFESTYLE MANAGERS ARE DEDICATED TO DELIVERING YOUR EXCITING YEAR-ROUND EVENTS CALENDAR.

Outdoor cinema events



Socials



Mixology workshops



Street food

Campus competitions and giveaways



Introduction

Welcome to Reading

#### **Campus Life**

Site Map Food and Drink Gym and Fitness Facility Yoga/Event Studio Events

**The Campus App**The Campus Offer

Campus Work

ESG at Campus

Contact

## CAMPUS CONNECTED APP

Our bespoke workplace app, designed specifically with our occupiers in mind, streamlines your experience at Campus.

Available to download from app stores, the innovative Campus app facilitates contactless door access, lifestyle and wellness services, amenity booking with e-commerce payment facilities, surveys and polls, geo-fenced notifications, event ticketing, news and much more.



Introduction

Welcome to Reading

#### **Campus Life**

Site Map
Food and Drink
Gym and Fitness Facility
Yoga/Event Studio
Events
The Campus App

Campus Work

The Campus Offer

ESG at Campus

Contact

## CAMPUS LIFE



Campus fit fully-equipped gym and exercise classes



Yoga studios



Showers and changing rooms



Dedicated conference and event studio



The Kitchen restaurant with outside terrace



Contemporary business lounge



Town hall



Campus App



The Farmhouse events space



All year-round events programme

Introduction

Welcome to Reading

Campus Life

#### **Campus Work**

Site Plan
Schedule of Areas
Floorplans
Gallery
Campus+
Campus Studios
Campus Spec

ESG at Campus



Introduction

Welcome to Reading

Campus Life

#### **Campus Work**

Site Plan
Schedule of Areas
Floorplans
Gallery
Campus+
Campus Studios
Campus Spec

ESG at Campus

Contact

## OF WORKING. CAMPUS IS ACOMMUNITY FOR ALL.

OFFERING A DIVERSE RANGE
OF LEASING SOLUTIONS
INCLUDING FULLY FURNISHED
SUITES, CREATIVE STUDIO
OFFICES AND EXPANSIVE
CONTEMPORARY WORKSPACE.

Introduction

Welcome to Reading

Campus Life

#### **Campus Work**

Site Plan
Schedule of Areas
Floorplans
Gallery
Campus+
Campus Studios
Campus Spec

ESG at Campus

Contact

### FIND YOUR FIT

FLOOR	AREA (SQ FT)	AREA FROM (SQ FT)
3	53,055	6,257
2	62,638	11,342
2	25,984	9,862
1	21,092	21,092
G	25,122	25,112
CAMPUS STUDIO	6,942	6,942
CAMPUS+	4,807	1,523
TOTAL	199,640	



## FINDYOURFIT

Introduction

Welcome to Reading

Campus Life

**Campus Work** 

Site Plan

Schedule of Areas

Floorplans

Gallery

Campus+

Campus Studios

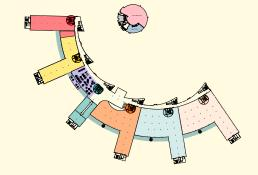
ESG at Campus

Campus Spec

Contact

FLOOR	F SPUR	F LINK	E SPUR	E LINK	D SPUR	D LINK	C SPUR	C LINK	B SPUR	B LINK	A SPUR	CAMPUS STUDIOS	TOTAL
3	11,368	6,250	11,395	6,257	11,369	6,416							53,055
2	11,342	9,503	11,339	9,536	11,330	9,588	Aspei	nTech	9,806	6,316	9,862	-	88,622
1	11,344	9,748			Verizon			Investec Verizon		Investec		-	21,092
G	11,370	13,752		Veri	izon		4,807	-	Verizon	1,991	Mavenir	6,942	38,862
TOTAL	59,176	25,501	22,734	17,587	22,699	16,004	4,807	-	9,806	8,307	9,862	6,942	199,640

All areas are IPMS3



**VIEW 3D STACKER** 

Introduction

Welcome to Reading

Campus Life

#### **Campus Work**

Site Plan Schedule of Areas **Floorplans** 

Gallery
Campus St

Campus Studios Campus Spec

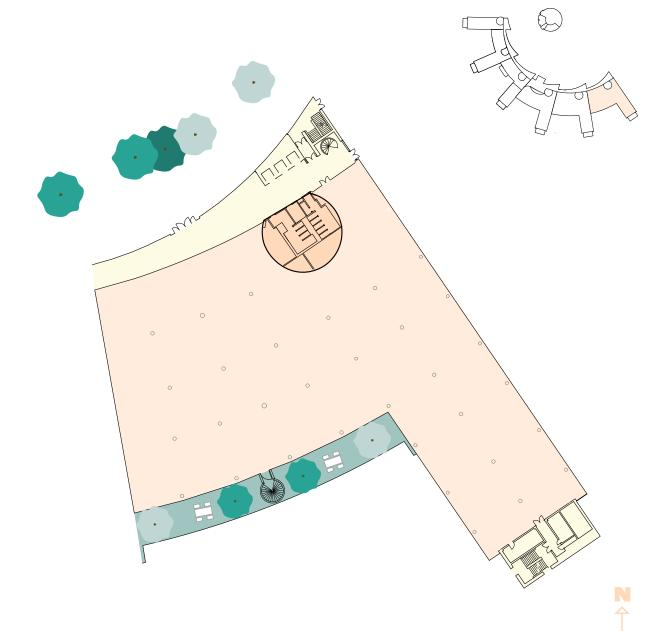
ESG at Campus

Contact

#### **GROUND FLOOR**



25,122 sq ft Available Space



VIEW GALLERY

Introduction

Welcome to Reading

Campus Life

#### **Campus Work**

Site Plan Schedule of Areas **Floorplans** 

Gallery Campus+

Campus Studios Campus Spec

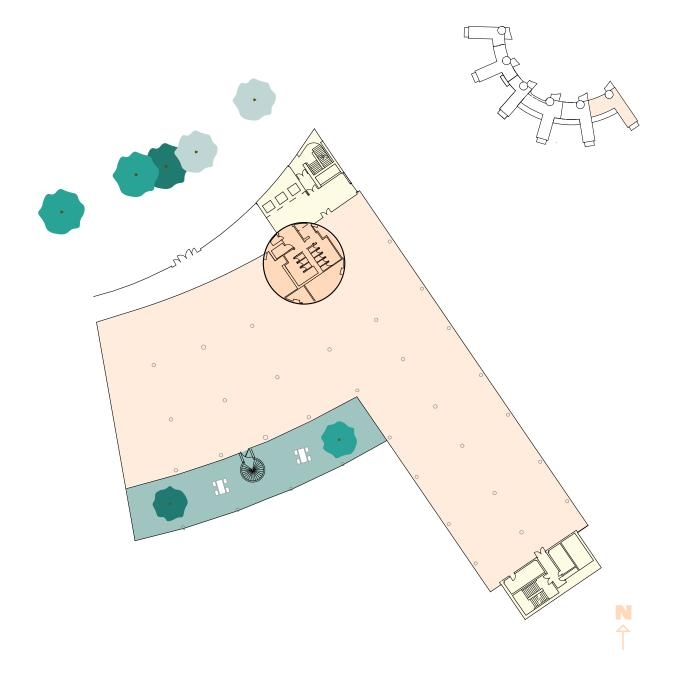
ESG at Campus

Contact

#### FIRST FLOOR



21,092 sq ft Available Space



VIEW GALLERY

**SECOND FLOOR** 

Introduction

Welcome to Reading

Campus Life

#### **Campus Work**

Site Plan
Schedule of Areas
Floorplans
Gallery
Campus+
Campus Studios

Campus Spec
ESG at Campus

Contact



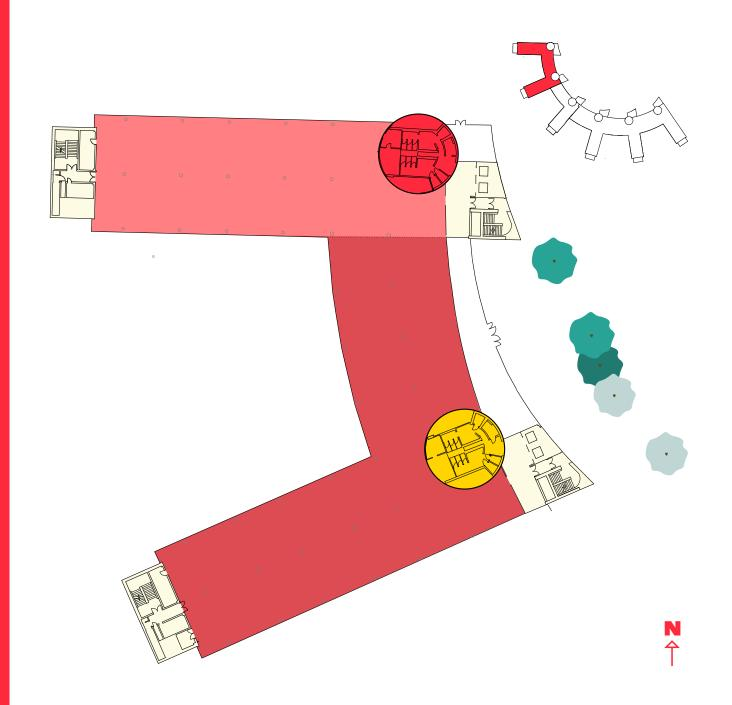
25,984 sq ft on a single floor

Indicative split options & combinations

**Suite 1:** 9,862 sq ft

**Suite 2:** 16,122 sq ft

VIEW GALLERY



SECOND FLOOR

Introduction

Welcome to Reading

Campus Life

## **Campus Work**

Site Plan Schedule of Areas **Floorplans** Gallery

Campus+
Campus Studios
Campus Spec

ESG at Campus

Contact



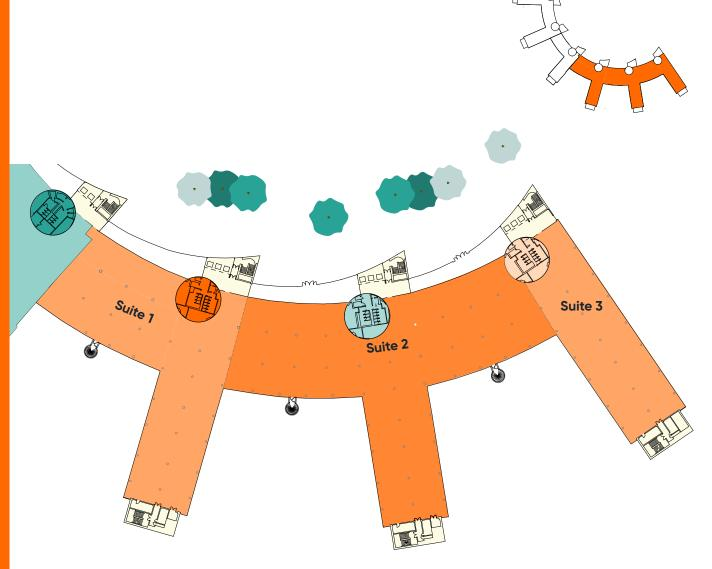
# 62,638 sq ft on a single floor

Indicative split options & combinations

**Suite 1:** 20,918 sq ft

**Suite 2:** 30,378 sq ft

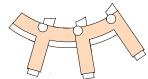
**Suite 3:** 11,342 sq ft



VIEW GALLERY



THIRD FLOOR



Introduction

Welcome to Reading

Campus Life

#### **Campus Work**

Site Plan Schedule of Areas **Floorplans** Gallery

Campus+
Campus Studios
Campus Spec

ESG at Campus

Contact



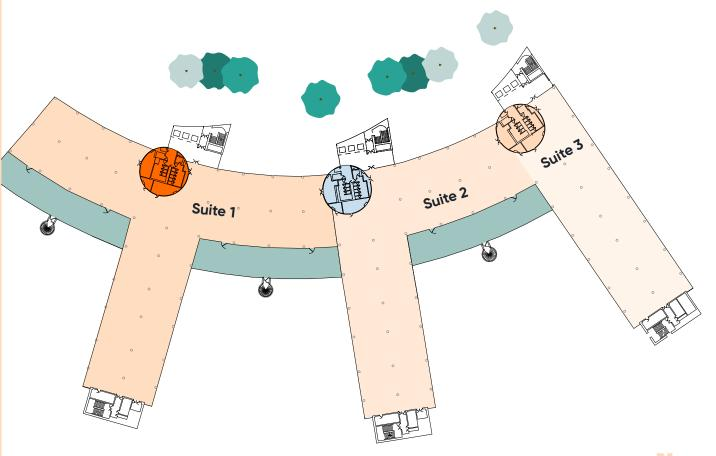
# 53,055 sq ft on a single floor

Indicative split options & combinations

**Suite 1:** 24,042 sq ft

**Suite 2:** 17,645 sq ft

**Suite 3:** 11,368 sq ft



**VIEW GALLERY** 



Introduction

Welcome to Reading

Campus Life

#### **Campus Work**

Site Plan Schedule of Areas **Floorplans** Gallery

Campus+
Campus Studios
Campus Spec

ESG at Campus

Contact

# FBOOK


# A self contained building of 84,704 sq ft on all four floors

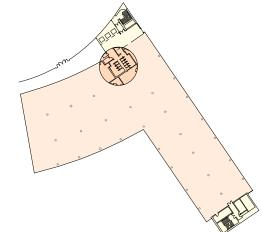
**Ground:** 25,122 sq ft **First:** 21,092 sq ft

**Second:** 20,845 sq ft

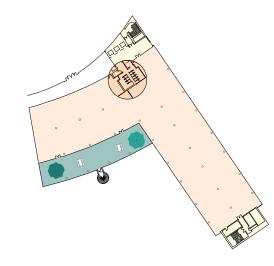
**Third:** 17,645 sq ft

**VIEW GALLERY** 





## **THIRD**





Introduction

Welcome to Reading

Campus Life

#### **Campus Work**

Site Plan Schedule of Areas Floorplans

Gallery

Campus+
Campus Studios
Campus Spec

ESG at Campus



Introduction

Welcome to Reading

Campus Life

#### **Campus Work**

Site Plan Schedule of Areas Floorplans

Gallery

Campus Studios
Campus Spec

ESG at Campus



Introduction

Welcome to Reading

Campus Life

## **Campus Work**

Site Plan Schedule of Areas Floorplans **Gallery** 

Campus+ Campus Studios Campus Spec

ESG at Campus



Introduction

Welcome to Reading

Campus Life

## **Campus Work**

Site Plan Schedule of Areas Floorplans

Gallery

Campus +
Campus Studios
Campus Spec

ESG at Campus



Introduction

Welcome to Reading

Campus Life

#### **Campus Work**

Site Plan Schedule of Areas Floorplans

Gallery

Campus Studios
Campus Spec

ESG at Campus

Contac<sup>-</sup>



Introduction

Welcome to Reading

Campus Life

#### **Campus Work**

Site Plan
Schedule of Areas
Floorplans
Gallery
Campus+

Campus Studios Campus Spec

ESG at Campus

Contact



#### **FULLY FITTED SUITES PROVIDING 14-30 WORKSTATIONS**

SITUATED IN THE HEART OF THE BUILDING ADJACENT TO MAIN AMENITIES.

#### SIMPLE LEASE AGREEMENT - OPERATIONAL WITHIN 4 WEEKS OF AGREEING TERMS

SUITES ARE FULLY FITTED OUT AND DESIGNED TO INCLUDE MEETING ROOM(S), SOFT SEATING AREAS & KITCHEN/BREAK OUT AREAS

#### FULL FIBRE OPTIC BROADBAND CONNECTIVITY TO ALL SUITES

**EXPANSIVE 3.5M FLOOR TO CEILING HEIGHT** 

#### 100% FRESH AIR THROUGH THE NEW DISPLACEMENT AIR CONDITIONING SYSTEM

AS YOUR BUSINESS EXPANDS WE HAVE THE FLEXIBILITY WITHIN THE BUILDING TO ACCOMMODATE YOUR GROWTH

Introduction

Welcome to Reading

Campus Life

#### **Campus Work**

Site Plan

Schedule of Areas

Floorplans Gallery

Campus+

Campus Studios
Campus Spec

ESG at Campus

Contact

GROUND FLOOR BLOCK C

# **CAMPUS**

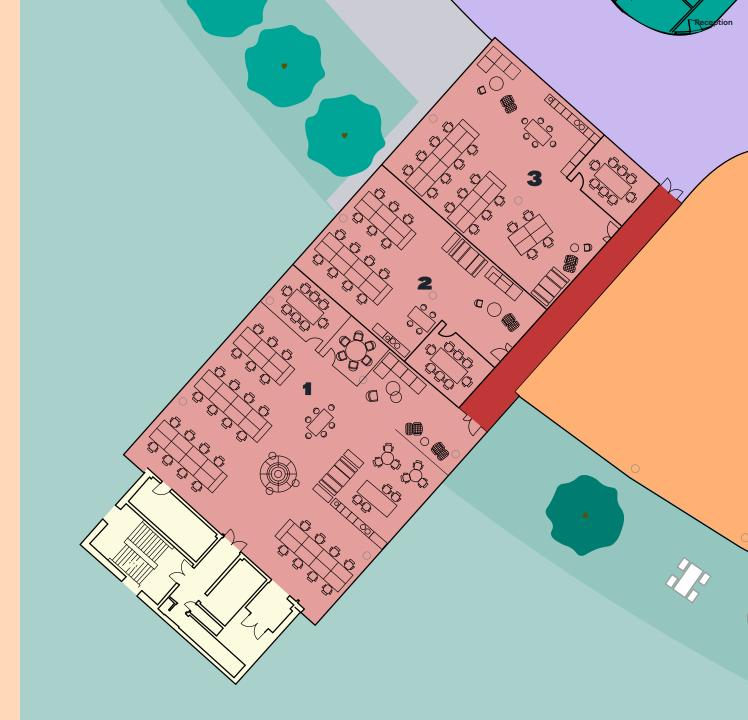
An outstanding fitted workspace ready for immediate occupation

**SUITE 1:** 3,284 SQ FT

**SUITE 2:** 1,523 SQ FT

**SUITE 3: LET** 

**SUITE 4:** LET



GROUND FLOOR BLOCK B

Introduction

Welcome to Reading

Campus Life

#### **Campus Work**

Site Plan Schedule of Areas Floorplans Gallery

Campus+

Campus Studios Campus Spec

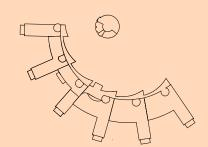
ESG at Campus

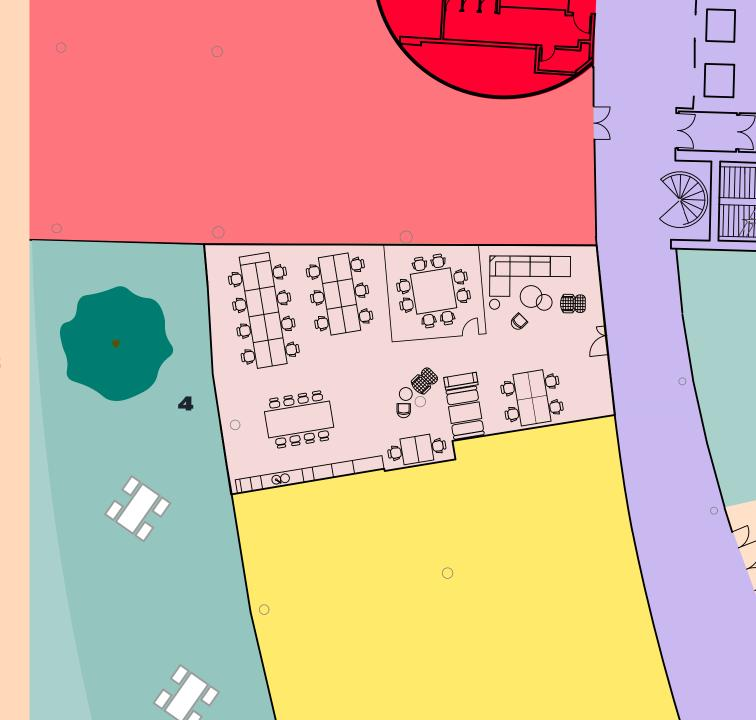
Contact

# **CAMPUS**

An outstanding fitted workspace available end of 2022

**SUITE 4:** LET





Introduction

Welcome to Reading

Campus Life

#### **Campus Work**

Site Plan Schedule of Areas Floorplans Gallery

Campus+

Campus Studios Campus Spec

ESG at Campus

Contact

# **CAMPUS**<sup>‡</sup>

Fully fitted and furnished workspace ready for immediate occupation from 1,523 sq ft. Campus+ provides best-in-class office space, with a contemporary aesthetic. Suites are connected to the fibre backbone to allow immediate connection to an ISP.



A view of Suite 1



A view of Suite 2

#### A view of Suite 3



Introduction

Welcome to Reading

Campus Life

#### **Campus Work**

Site Plan Schedule of Areas Floorplans Gallery

Campus+

Campus Studios Campus Spec

ESG at Campus



Introduction

Welcome to Reading

Campus Life

## **Campus Work**

Site Plan
Schedule of Areas
Floorplans
Gallery
Campus+
Campus Studios
Campus Spec

ESG at Campus



Introduction

Welcome to Reading

Campus Life

### **Campus Work**

Site Plan
Schedule of Areas
Floorplans
Gallery
Campus+
Campus Studios

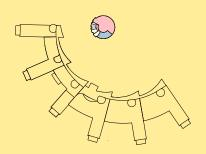
ESG at Campus

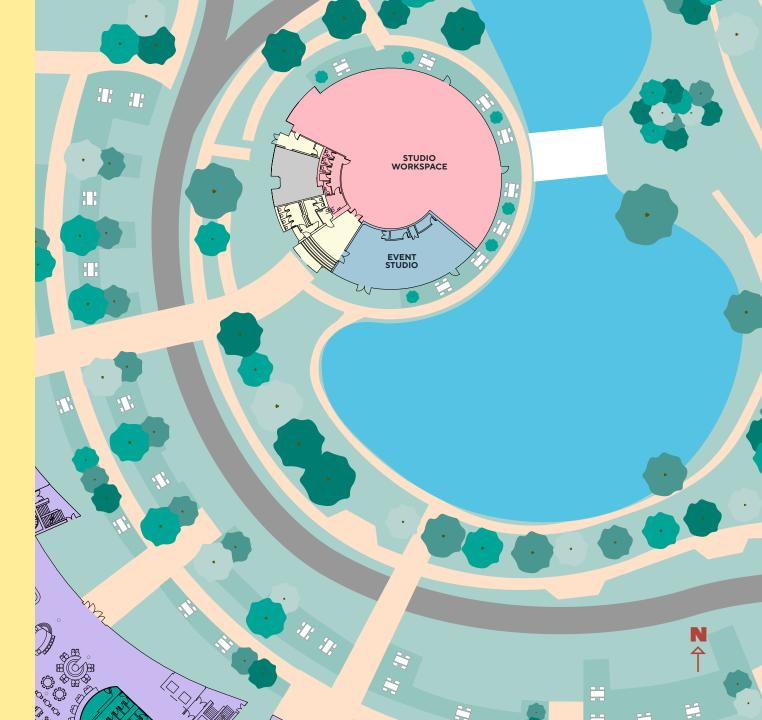
Campus Spec

Contact

# CAMPUS

# 6,942 sq ft Studio Workspace available





Introduction

Welcome to Reading

Campus Life

### **Campus Work**

Site Plan
Schedule of Areas
Floorplans
Gallery
Campus+
Campus Studios
Campus Spec

ESG at Campus

Contact



A view of Campus Studios

#### Light, bright and highly flexible workspace



# EXPANSIVE STUDIO SPACE



Direct access to walkway

Introduction

Welcome to Reading

Campus Life

## **Campus Work**

Site Plan
Schedule of Areas
Floorplans
Gallery
Campus+
Campus Studios
Campus Spec

ESG at Campus



Introduction

Welcome to Reading

Campus Life

#### **Campus Work**

Site Plan
Schedule of Areas
Floorplans
Gallery
Campus+
Campus Studios
Campus Spec

ESG at Campus

Contact

# CAMPUSSPEC



Designed by leading architects Buckley Grey Yeoman



Underfloor displacement air conditioning



LED pendant lighting



3.5m floor to ceiling height with full height glazing



Exposed concrete ceilings



Full speed fibre connectivity and free wifi to communal areas



External terraces



Car parking ratio of 1:325 sq ft

Introduction

Welcome to Reading

Campus Life

Campus Work

**ESG at Campus** 

Contact





# We Are Sustainable We Are Sampus



Introduction

Welcome to Reading

Campus Life

Campus Work

**ESG at Campus** 

Contact

# CAMPUS CREDENTIALS



Secured

ACTIVESCORE GOLD



Secured

EPC (B)



Targeting

WELL PLATINUM



Secured

BREEAM EXCELLENT



Targeting

WELL HEALTH-SAFETY



Secured

WIREDSCORE CERTIFIED 'PLATINUM'

Introduction

Welcome to Reading

Campus Life

Campus Work

**ESG at Campus** 

Contact



Low carbon displacement air conditioning system using 100% fresh air



Extensively landscaped lakeside setting



Fitness and wellness facilities to provide holistic health and wellbeing



Hydration stations contributing to WELL requirements



Green travel plan: Bio-gas buses which reduce CO<sub>2</sub> emissions by up to 84%



Sustainable approach to construction with focus on circular economy



60 day one and 60 passive EV charging points



175 space secure bike storage facility with best in class end of journey facilities



Healthy eating and drinking at The Kitchen



Collaborative community allotments



Energy efficient air source heat pump technology

Introduction

Welcome to Reading

Campus Life

Campus Work

**ESG at Campus** 

Contact



That's equivalent to:

Boiling a Kettle

5,015,874

The yearly electricity use of:



Saving:

Tonnes of CO2 emissions each year








Introduction

Welcome to Reading

Campus Life

Campus Work

ESG at Campus



Introduction

Welcome to Reading

Campus Life

Campus Work

ESG at Campus

Contact

# Get in touch



#### **RICHARD HARDING**

07730 817 019 020 3362 4349 richardharding@brayfoxsmith.com

#### **TOBY LUMSDEN**

07796 444 379 020 7629 5456 tobylumsden@brayfoxsmith.com

campus-reading.com

# savills

#### **JONATHAN GARDINER**

07870 555 703 020 7409 8828 jgardiner@savills.com

#### STUART CHAMBERS

07870 999 339 020 7075 2883 stuart.chambers@savills.com

#### A PROJECT BY





